


## AIR CONDITIONING SYSTEMS

• USER'S MANUAL




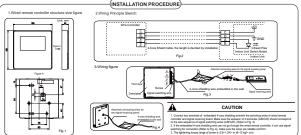
MODELS: V4MDI-100/ U4MRT-100

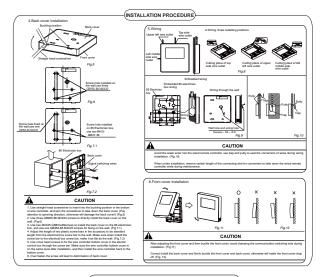


ENGLISH

Thank you very much for purchasing our air conditioner, Before using your air conditioner, please read this manual carefully and keep it for future reference.







## WIRED REMOTE CONTROLLER INITIAL PARAMETER SETTING

Wired remote controller initial parameters setting

1. Change the related functions of the controller through adjusting the initial parameters, details refer to table 1.

2. The wired remote controller initial parameter include two codes "XY", the first code "X" means function class, the second code "Y" means detailed configuration of this function. 3.Setting method:

Simultaneously long press "Mode" and "Fan" button of the wired remote controller for 5 seconds to enter the parameter setting state;

Bindbacksby log press "Modi" and "Fair" bitters of the wind enrole control for the Saconda to enter the parameter satting state;
The value of the fair code "Y is it", yreas and transportants and try building" and V(T) and the Sacond Code wind;
The same of the fair code wind;
The same of the fair code wind;
The fair code value is "Y, the same of the same o

First code	Function	Second code					
		0	1	2	3	4	Note: • For cooling only operation please do corresponding settin as described.
0	Cool-only/ Cool-Heat selection	Cool-Heat (Default)	Cool-only	1	7	/	
1	Indoor unit communication address setting	Yes (Default)	None	/	/	/	
2	Power-off memory	Yes (Default)	None	/	/	/	
3	Filter cleaning reminding	Cancel the reminding function	1250 hours	2500 hours (Default)	5000 hours	10000 hours	
5	Remote receiving function	Yes (Default)	None	1	7	/	
6	Centigrade/ Fahrenheit display	Centigrade (Default)	Fahrenheit	1	/	7	

## Activate your Warranty

 Visit our web site and activate your warranty via the below link or by scanning the QR code

https://www.inventorairconditioner.com/warranty-inventor



• Fill all the fields as shown below

To activate the warranty card, please fill in the following	fields							
Owner details	Unit details							
Full Name*	Unit Type*							
	$\sim$							
Address*	Serial Number of the indoor unit*							
Postal Code*	Serial Number of the outdoor unit*							
Phone Number*	Date of Purchase*							
E-mail*	Invoice Number*							
	Additional Details							
Subscribe to Inventor's Newsletter (								
* Required field								
With the current warranty card you accept the terms and conditions.								
SEND								

once the warranty submission has been completed a confirmation message will be sent to your email



## AIR CONDITIONING SYSTEMS DUCT TYPE



16117100A17554 V1.0



Scan here to download the latest version of this manual. ImportMandatuse: INVENTOR A.G. S.A. 24th Im National Road Athens – Lamia & 2 Thoukidous Jr.K. SS Hallons, 14655E1, 4: 90 211 300 3307. Fax: 430 211 300 3333 – www.inventor.ac

